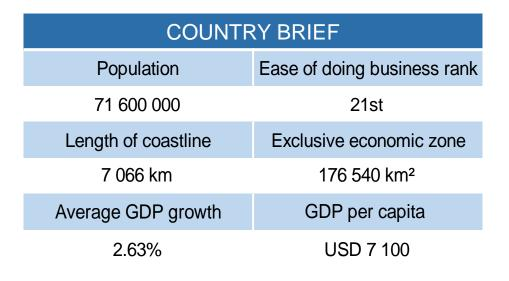
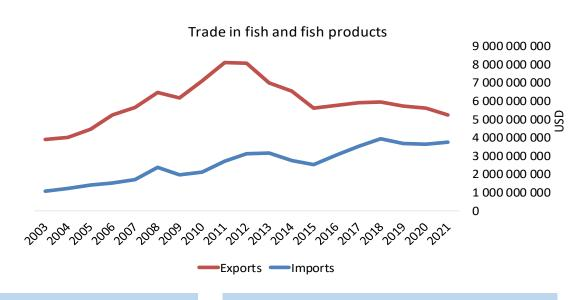
# **Thailand**

GLOBEFISH Market Profile - 2021





**GDP** from fisheries

Fish available for consumption

Imports of fish and fish products - 2021

0.79%

21.5 kg/capita

USD 3 757 047 510

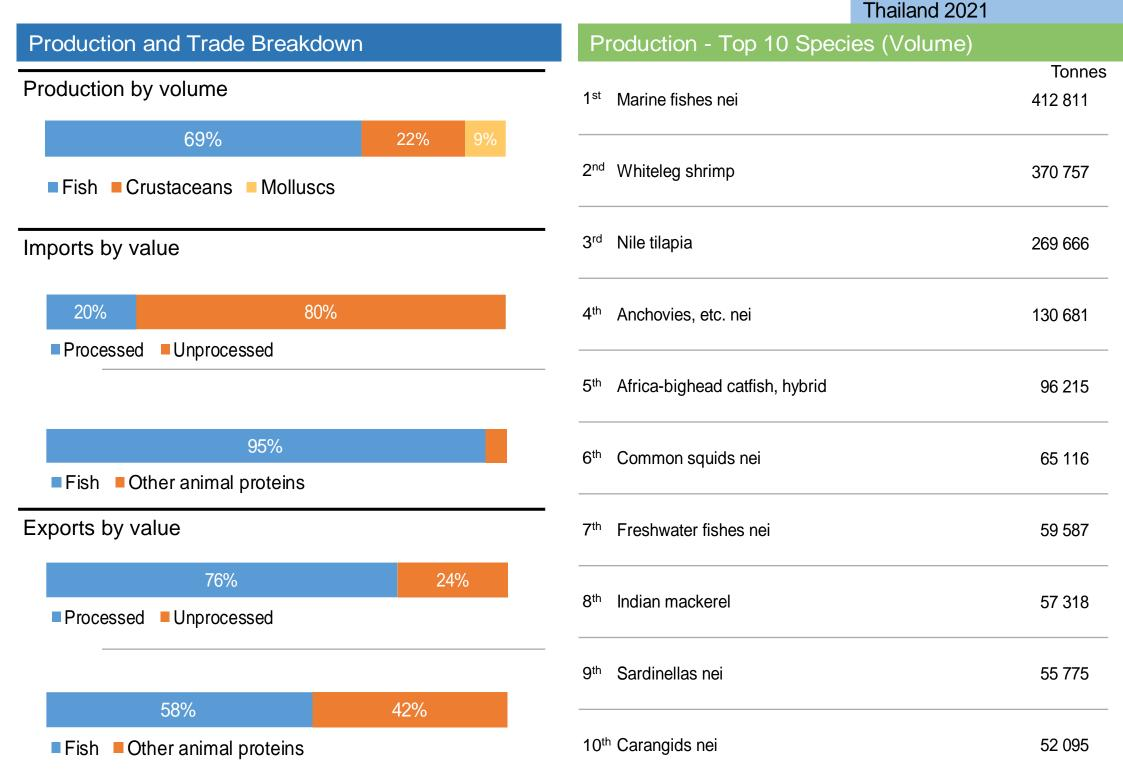
Agricultural GDP from fisheries

8.94%

Fisheries and aquaculture production					
Total	2 399 748 tonnes				
Fisheries	59%				
Aquaculture	41%				

Exports of fish and fish products - 2021

USD 5 265 385 540



			$\sim$	$\sim$	
hai	ıar	าต	2		4

In	Imports - Top 10 Products (Value)			E	Exports - Top 10 Products (Value)			
1 <sup>st</sup>	Skipjack, stripe-bellied bonito	frozen; excluding fillets, livers and roes HS 0303.43	USD 697 711 410	1 <sup>st</sup>	Tunas, skipjack, bonito	prepared or preserved; whole or in pieces HS 1604.14	USD 1 886 256 060	
2 <sup>nd</sup>	Squid, cuttlefish	frozen	381 831 920	2 <sup>nd</sup>	Shrimps, prawns	frozen	617 192 980	
		HS 0307.43				HS 0306.17		
3 <sup>rd</sup>	Mackerel	frozen; excluding fillets, livers and roes HS 0303.54	344 614 110	3 <sup>rd</sup>	Shrimps, prawns	prepared or preserved, in airtight containers HS 1605.29	489 021 830	
4 <sup>th</sup>	Atlantic, Danube salmon	fresh or chilled; excluding fillets, livers and roes	191 169 750	4 <sup>th</sup>	Fish	prepared or preserved	282 731 780	
		HS 0302.14				HS 1604.20		
5 <sup>th</sup>	Yellowfin tunas	frozen; excluding fillets, livers and roes HS 0303.42	172 354 520	5 <sup>th</sup>	Shrimps, prawns	prepared or preserved, no in airtight containers HS 1605.21	t 228 829 260	
6 <sup>th</sup>	Shrimps, prawns	frozen	161 226 900	6 <sup>th</sup>	Squid, cuttlefish	frozen	206 771 420	
		HS 0306.17				HS 0307.43		
7 <sup>th</sup>	Fish, other than species in 0304	frozen meat; excluding fillets, livers and roes HS 0304.99	154 399 870	7 <sup>th</sup>	Sardines, sardinella, brisling or sprats	prepared or preserved; whole or in pieces HS 1604.13	144 682 570	
8 <sup>th</sup>	Albacore or longfinned tunas	frozen; excluding fillets, livers and roes HS 0303.41	139 431 270	8 <sup>th</sup>	Flours, meals, pellets. Unfit for human consumption	from fish or aquatic invertebrates HS 2301.20	140 930 530	
9 <sup>th</sup>	Tunas, skipjack, bonito	prepared or preserved; whole or in pieces HS 1604.14	125 362 010	9 <sup>th</sup>	Salmon	prepared or preserved; whole or in pieces HS 1604.11	123 809 550	
10 <sup>th</sup>	Fish, other than species in 0302	fresh or chilled; excluding fillets, livers and roes	102 049 450	10 <sup>th</sup>	<sup>n</sup> Shrimps, prawns	live, fresh or chilled	104 999 840	
		HS 0302.89				HS 0306.36	HS codes	

## A GLOBEFISH Product

# Information, Disclaimer

### Sources

Established in 1984, GLOBEFISH is a multi-donor funded project in the Fisheries Division of the Food and Agriculture Organization of the United Nations (FAO), responsible for providing up-to-date market and trade information on fish and fish products.

Visit our website

#### **Recent Publications**




#### Globefish Highlights

Our flagship publication, focused on prices and analysis of market trends covering a variety of major commodities. Released quarterly.

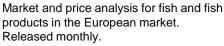




Comprehensive coverage of Chinese price trends, market information for commercially significant species, along with industry news and policy updates.



#### **European Price Report**





This is the third edition of the GLOBEFISH Market Profiles produced for this country and was generated in June 2024.

These profiles are based on nationally reported data or information published by international agencies. As the profile is intended to reflect the most up to date information available, reporting years may vary between sections and commodities.

The designations employed and the presentation of material in this information product do not imply the expression of any opinion whatsoever on the part of FAO concerning the legal or constitutional status of any country, territory or sea area, or the delimitation of frontiers or boundaries.

The data herein presented is compiled by FAO staff at the time of its production, "as is" and "as available", and every effort is made to ensure, but not guarantee, their timeliness, accuracy and completeness. FAO assumes no responsibility for errors and omissions in the data provided. Users are, however, kindly asked to report any errors or deficiencies in this product to FAO GLOBEFISH (globefish@fao.org).

#### Please note

Re-exports and re-imports are not included. The term N/A has been used to indicate that information was not found in the indicated sources. The classification of fish and fish products as either processed or unprocessed is very broad, and is intended for indicative purposes only.

HS codes for fish and fish products International trade codes for fish and fish products in a user friendly format.



#### Sources and time periods:

-Fishing and aquaculture production (2021): FAO's Global Fishery and Aquaculture Production Statistics

-Fish available for consumption (2021): FAO's <u>Fishery and Aquaculture Statistics 2019</u>

-Population (2021), GDP Growth (2017-2021), GDP per Capita (2021):

IMF's World Economic Outlook Databases

-Imports, Exports and Share of Trade (2002-2021): FAO's Global Fishery and Aquaculture Commodities Statistics

-GDP, GDP from fisheries, GDP from agriculture (2021):

World Bank's World Development Indicators, OECD's National Accounts Statistics or UNSD's National Accounts

-Ease of doing business (2019): World Bank's Ease of Doing Business ranking

-Length of Coastline, Exclusive Economic Zone, Exclusive Fishing Zone (2003): UNEP's Global Environment Outlook

#### **GLOBEFISH**

Explore more market information on the GLOBEFISH website

